

# Computer-controlled, High-speed, Lockstitch Buttonholing Machine

# **LBH-1790**





# LBH-1790

The machine offers increased flexibility. It achieves the highest productivity and seam quality.



# The machine is provided as standard with as many as 30 stitch patterns for buttonholing.

It is able to store 99 different patterns in its memory, which can be selected as desired from the operation panel.

HEARDON CONTRACTOR AND	ENGINEERIN VIENEN V				Anonona ana ana ana ana ana ana ana ana a
(1)Square	②Round	③Radial square	④Radial	⑤Radial straight bartacking	6 Radial taper bartacking
Mananananan		MAMAMANAN	Mannonononalian	Connonnon annanal	A STATE AND A CONTRACTOR AND A STATE OF
⑦Eyelet square	8 Eyelet radial	9Eyelet straight bartacking	①Eyelet taper bartacking	<ol> <li>Semilunar</li> </ol>	<sup>12</sup> Round square
		Conscionation of the second se	ANN WWWWWWWWWW	HUNNINN NANA	
13Semilunar square	13Semilunar straight bartacking	15Semilunar taper bartacking	16Eyelet semilunar	17 Eyelet round	18Square radial
HAC YA DA	HARADO AND A DO A DO A DO A DO A DO A DO A	AN AN ADDRESS OF A DRESS OF A DRE	ALIAN AND AND AND AND AND AND AND AND AND A	Contraction of the second seco	All house of the operation of the operat
19Square semilunar	20 Square round	②Square straight bartacking	22Square taper bartacking	23 Radial semilunar	24 Radial round
			PNNAAAAAAAAAAAAAAAAAAAAAAAAAAAAAAAAAAAA	INTERNET NOTIFICATION OF THE OTHER OFTER O	
25Semilunar radial	26Semilunar round	27 Bartacking	28Bartacking, right cut	29Bartacking, left cut	30Bartacking, center cut

# Multifunctional operation panel.


All kinds of data can be entered on or selected from the operation panel.

Various data, such as pattern numbers and stitch shapes are indicated on the LCD section with easy-to-understand pictographs.




## The machine eliminates oil stains on the sewing product.

- Thanks to our advanced dry-head technology, no lubrication is required except for the hook section. This eliminates oil stains on the sewing product.
- The machine can be completely changed into a dry-head machine by replacing the hook with an optional non-lubricated hook. (In this case, the maximum sewing speed will be 3,300rpm.)




• Only a minute-quantity of clean oil is fed to the hook section from the oil tank.



# JUKI's unique active-tension (Electronic thread-tension-control system).

- Needle thread tension for sewing parallel and bartacking sections of buttonholes can be separately controlled through the operation panel and stored in memory according to various sewing conditions (e.g., type of thread, type of material and sewing speed).
- The machine is able to change the needle thread tensions at the parallel and bartacking sections of the buttonhole, to produce a beautiful buttonhole shape. This capability helps greatly in preventing thread breakage.
- Needle thread tension is activated at the beginning and end of sewing. This prevents unthreading of the needle thread, and thread fraying that is likely to occur at the beginning of sewing.
- Thread tension for basting stitching can be specified separately.



### Frame shape offers improved operability.

- The hollowed type frame promises efficient sewing of vertical buttonholes. The machine can be operated with its head positioned horizontally.
- The distance from the machine arm to the needle has been lengthened and the left side section of the needle entry has been reduced by a large margin. This helps in the smooth placement of the sewing product on the machine, thereby ensuring improved workability.







• The sewing product can further be placed on the machine easily by installing the auxiliary table (standard accessory).

In addition, the needle entry is located in the center of the

bed, promising easier positioning of the sewing product.

# Basting stitch mechanism is effective for the production of beautiful buttonholes.


 The basting stitch is effective on elastic materials such as knits. Two different stitching styles are possible, i.e., "basting stitch" and "joining stitch." These two styles of stitches may also be combined. (Sewing is carried out in the order of joining stitch, basting stitch and regular stitch.)

Basting stitch: Since the needle thread is tucked in without fail, it will never jut out of the buttonhole seams. Basting stitch can be sewn by nine rounds.

Joining stitch: It works to prevent the buttonhole from expanding, thereby helping to finish beautiful buttonholes.


# Sewing settings can be easily changed.

#### Purl stitching Whip stitching





(For a changeover between purl stitch and whip stitch, threading of bobbin, as well as the bobbin thread tension need to be changed.)



• For double stitching, the bartacking section is skipped and only the parallel sections are sewn twice. This prevents any excessively tight finishes in the bartacking section of the buttonhole. • First- and second-round stitches can be

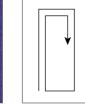
sewn using different stitch widths.

# The machine is equipped with a multiple knife-dropping function.

- Thanks to the multiple knife-dropping function, it is no longer required that the knife be changed at the time the buttonhole size is changed. The number of knife dropping times can be automatically set according to the buttonholing size in cases where the buttonhole size is frequently changed for small-lot productions or during the cycle sewing of buttonholes that are different in size.
- The double-acting solenoid type knife mechanism is free from the faulty dropping/returning of the knife. In addition, the knife pressure can be changed according to the material to be sewn.
- The knife supports sewing lengths of 41mm at the maximum. In addition, knife mechanisms for 70mm and 120mm are optionally available. With this, slots such as the belt holes of child seat belts can be buttonholed.







Basting stitch

Without basting stitch With basting stitch

(The state in which the material is stretched in the lengthwise direction after buttonholing)

Joining stitch

# Shorter length of bobbin thread remaining on the material.

- The new model of the bobbin thread trimming mechanism cuts the bobbin thread so that it leaves a shorter length of thread on the material. Furthermore, the machine produces bartacks at the end of sewing, thereby preventing finished seams from coming undone.
- With the soft-start function, the number of stitches, as well as the sewing speed at the start of sewing can be specified, thereby preventing the needle thread from slipping off from the needle eyelet. (From the first to the fifth stitches, the sewing speed can be specified on a stitch-by-stitch basis.)

# Cycle sewing and continuous sewing.

#### Cycle sewing

• Twenty different programs can be registered, and as many as 15 different patterns can be stored in one program.

#### Continuous sewina

• The machine is able to continuously sew two or more different patterns without requiring the work clamp foot to be lifted. As may as 20 programs can be registered, and six different patterns can be stored in one program. (Related parts need to be exchanged for optional ones.)

## Easy threading.

• The needle bar can be shifted to the rightmost end position with the work clamp foot lowered. This facilitates threading of the machine head





Position of the needle bar during sewing

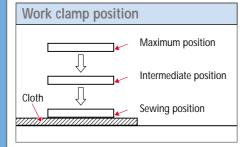
The needle bar can be shifted to the right at the time of threading


# Many functions of the pedal.

• The machine is provided as standard with a newly-developed auto-lifter driven by a stepping motor. This helps reduce the operator's fatigue. This helps reduce operator fatigue. As for the pedal, one-pedal and two-pedal models can both be changed over and the intermediate stop, which facilitates positioning of the sewing product, can be specified.  The work clamp foot lift can be set as desired. The reverse-rotation needle-up function offers a maximum work clamp foot lift of 17mm.

#### • Explanation of pedal motion


Pedal motion		Pedal type				
		2-pedal	1-pedal (without intermediate position)	1-pedal (with intermediate position)		
	Initial position	Intermediate position	Maximum position	Maximum position		
	Setting of sewing product	Presser goes up as high as the pedal toe down amount of the left side pedal. Presser comes down when the left side pedal is depressed. Sewing position	The first step of the right side pedal Sewing position	The first step of the right side pedal Intermediate position The second step of the right side pedal Sewing position		
	Start of sewing	The right side pedal is depressed.	The second step of the right side pedal	The third step of the right side pedal		
	End of sewing	Presser automatically goes up to intermediate position.	Presser automatically goes up to maximum position.	Presser automatically goes up to maximum position.		





# Major drive mechanism is electronically controlled.

- An electronic control feature has been adopted for the material feed mechanism, needle rocking mechanism, needle thread trimming mechanism, bobbin thread trimming mechanism, cloth cutting knife mechanism and presser bar lifting mechanism. In addition, mechanisms such as V-belts, stop-motion mechanisms and cams have been substantially reduced to ensure operation with lower vibration and noise.
- A direct-driven system that directly connects the compact AC servomotor to the main shaft has been adopted.
- All adjustment values are entered as data. They can be set or stored in the memory on the operation panel.





# **Options**

#### • Cloth cutting knife, Work clamp

	Cloth cutting knife		Work clamp	Work clamp foot		
Knife size			For stitch width 5mm	For stitch width 6mm		
			Standard (S)	Standard (S)	<u> </u>	
	Part No.	Mark	Part No. (Length of cloth cutting knife) <type> ( A×B )</type>	Part No. (Length of cloth cutting knife) <type> ( A×B )</type>	Part No. <type></type>	
6.4mm (1/4")	B2702-047-F00	F				
9.5mm (3/8")	B2702-047-K00-A	K			D1511-771-KA0 <1>	
11.1mm (7/16")	B2702-047-I00	1	B1552-781-000-A			
12.7mm (1/2")	B2702-047-L00-A	L				
14.3mm (9/16")	B2702-047-V00	V	(6.4 ~ 19.1mm) <1> (4×25mm)			
15.9mm (5/8")	B2702-047-M00-A	М		145-24409		
17.5mm (11/16")	B2702-047-A00	A		(6.4 ~ 31.8mm)		
19.1mm (3/4")	B2702-047-N00	N		<3> (6×41mm)		
22.2mm (7/8")	B2702-047-P00	Р	B1552-782-000		D1511-772-KA0 <2>	
25.4mm (1")	B2702-047-Q00-A	Q	(6.4 ~ 25.4mm) <2> (5×35mm)			
31.8mm (1-1/4")	B2702-047-S00-A	S	B1552-783-000 (6.4 ~ 31.8mm) <3> (5×41mm)		D1511-773-KA0 <3> SS-6060210-SP (2 pcs.)	

• Throat plate

•				
For needle throwing width	A			
5mm	400-04350 (S5: 1.4×6.2mm)			
6mm	400-04351 (S6: 1.4×7.4mm)			
	Factory installed on machine			

Designation	Part No.	Name of part		Fe	atures
	400-06345	RP hook (asm.)		By the installation of non-lubricated hook, the machine is changed to be a fully dry-head machine. (In this case, the maximum sewing speed will be 3,300rpm.)	
Non-lubricated hook	400-06349	RP bobbin case			
NON-INDICATED HOOK	137-29603	Hook sleeve (asm.)			
	SS-8660612-TP	Screws			
	400-06340	Work clamp arm spacer			
	SM-6040450-TP (3 pcs.)	Screws			The work clamp is applicable to the sewing length of 70mm or 120mm. With this work clamp, holing of
	145-23252	Work clamp foot 70 (asm.)		Exclusive to 70mm	
	145-23401	Work clamp 70			
	145-23708	Urethane work clamp 70	Selectable		
	145-24102	Flat work clamp 70			
Work clamp (For sewing length of 70 mm, 120mm)	400-08646	Work clamp foot 120 (asm.)		Exclusive to 120mm	
	400-08658	Work clamp 120			
	400-06335	Work clamp arm 120			belt holes in child seat
	400-06339	Cloth feeding plate 120			is possible.
	400-06341	Close cam 120		Common to 70 mm	
	400-06342	Lifting plate 120		and 120 mm	
	SM-6050800-SP (2 pcs.)	Screws			
	SS-6060210-SP (2 pcs.)	Screws			
	G5001-198-0A0-A	Electric bobbin winder (asm.)			
Electric bobbin winder	400-05405	Power cord (asm.)		It is a device for winding bobbin separately.	
	B3221-771-0A0	Tension controller (asm.)			
	SK-3452000-SC (4 pcs.)	Wood screws			
2-pedal unit for standing work	GPK-510010B0	Pedal switch (asm.)			
2-peual unit for standing work	400-03493	Junction cable (asm.)			-

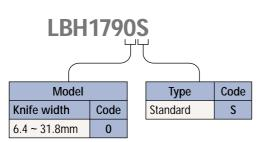
#### Non-lubricated hook



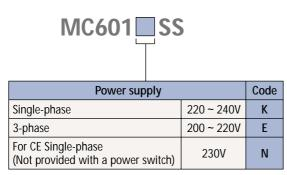
# When you place orders

Please note when placing orders, that the model name should be written as follows:

#### [Machine head]



#### [Control box]



• To order, please contact your nearest JUKI distributor.



LBH-1790S

# **Specifications**

specifications			
Sewing speed	Max.: 4,200rpm, Normal: 3,600rpm		
Sewing speed	When the non-lubricated hook (optional) is used: 3,300rpm		
Needle bar stroke	34.6mm		
Size of cloth cutting knife	6.4 ~ 31.8mm (1/4" ~ 1-1/4")		
Bartacking width	Max. 5.0mm (with special-specification part: Max. 10mm*)		
Buttonhole length	Max. 41mm (optional: 70mm, 120mm)		
Precision of needle throwing mechanism	0.05mm		
Thread tension	Active-tension (electronic thread-tension-control system)		
Number of stitches	Automatically computed from the size of the buttonhole and stitch pitch		
Needle (at the time of delivery)	DP×5 (#11J) #11J ~ #14J		
Hook	DP type, full-rotary hook		
HOOK	Non-lubricated hook (optional)		
Lift of the work clamp	14mm (17mm when the reverse-rotation needle-up function is used)		
Auto-lifter	Provided as standard (stepping motor type)		
Needle throwing drive system	Driven by a stepping motor		
Cloth feeding knife drive system	Intermittent feed by a stepping motor		
Cloth cutting knife drive system	By a double-acting solenoid		
Standard patterns	30 patterns		
Number of patterns that can be input	Max. 99 patterns		
Bobbin thread winder	Built-in the machine head		
Machine head drive system	Compact AC servomotor (direct-drive system)		
Power requirement / Power consumption	Single-phase 220V, 230V, 240V • 3-phase 200 ~ 240V / 1000VA		
Lubrication	Only the hook section needs a minute-quantity lubrication. * No lubrication is required when the non-lubricated hook (optional) is used.		
Lubricating oil	Hook: JUKI New Defrix Oil NO.1 (equivalent to ISO VG7)		
Total weight	112kg		

\*The special-specification part is available on a special order. Contact our branch or office in your area.



#### JUKI CORPORATION HEAD OFFICE

The environmental management system to promote and conduct "The environmental management system to promote and conduct "The technological and technical research, the development and design of the products in which the environmental impact is considered. "The conservation of the energy and resources, and the recycling, in the research, development, design, distribution, sale and maintenance service of the industrial sewing machines, household sewing machines and industrial user tobots, etc. and other purchase, distribution and sale of the household commodities including the healthcare products.



8-2-1, KOKURYO-CHO, CHOFU-SHI, TOKYO 182-8655, JAPAN PHONE : (81) 3-3430-4001 ~ 4 FAX: (81) 3-3430-4909.4914 http://www.juki.com

\* Specifications and appearance are subject to change without prior notice for improvement.

\* Read the instruction manual before putting the machine into service to ensure safety.

\* This catalog is printed on recycle paper.