





A semi-dry head is now installed in every model of the LH-3500 series.


# LH-3500 series

An operators using the LH-3500 can easily adjust the seams after changing sewing conditions such as the material, thread, tooling, and settings. The LH-3500 is a basic 2-needle model with upgraded functions and a reasonable cost.



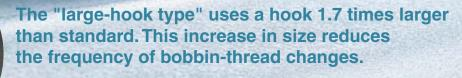


(Standard hooks) LH-3528/3528-7 (Large hooks) LH-3578/3578-7





(with organized split needle bar) (Standard hooks) LH-3568/3568-7 (Large hooks) LH-3588/3588-7



\* LH-3578/3578-7, LH-3588/3588-7

\* The picture shows the cap-type hook for the LH-3568/-3568-7 and LH-3588/-3588-7. The LH-3528/-3528-7 and LH-3578/-3578-7 use a latch-type hook.

### The machine supports a broader range of sewing specifications.

The LH-3500 has a broader range of thread tensions compared to predecessor models. With its widely adjustable thread tensions, the LH-3500 can sew materials of many weights, from light to heavy.

#### A thread tensioner is provided for each thread

The needle thread tensioner uses the same type of thread tension controller used in the JUKI series of 1-needle lockstitch machines. The right- and left-thread tensions are separately controlled by independent thread tensioners to facilitate adjustment. The operator can also use separately adjustable take-up thread guides on the right and left to sew with thread tensions exactly as desired.



#### New wire-type needle bar thread guide

The machine comes with a newly developed needle clamp to increase the stability of needle-thread loops and to reduce untwining of the thread. The needle clamp works to improve the right and left seam balance and prevent thread breakage, in an idling stitching process, by changing needle threading according to the type and thickness of thread.



Changing the needle-threading: An example of the procedure



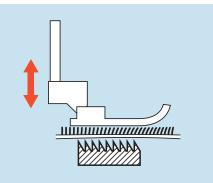
Filament thread (thin thread)



Filament thread (medium- to thick thread), Span thread

#### Material-friendly micro-lifter

The "presser foot" can be lifted by a minute amount by adjusting the "eccentric pin" located in the presser lifter lever section. When working on shaggy and elastic fabrics, the operator slightly lifts the presser foot to reduce the load applied to the sewing material. Fabrics are handled more easily and finished without sacrifices in the inherent beauty of the color or texture.



### Upgraded workability and reliability

The increased width and height between the arm and needle help reduce operator fatigue. A new and more reliable thread-trimming mechanism is also adopted.

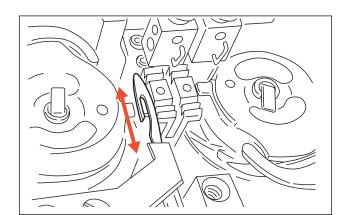
#### The increased distance from the machine arm to the needle promises enhanced wor<u>kability</u>

The high-&-long design of the machine arm is adopted. This extends the height of the arm and distance between the arm and needle, securing more space for the handling of larger products such as jeans. The open space also improves visibility by allowing in more light from luminaires and other light sources.



#### New, highly reliable thread-trimming mechanism

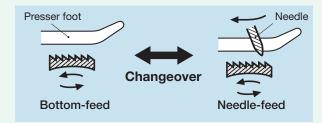
The thread-trimming mechanism has been completely changed from a conventional rocking type to a direct-acting type. The direct-acting thread-trimming mechanism trims both the needle thread and bobbin thread with complete uniformity and reliability by ensuring that the threads spread consistently. As an added merit, the bobbin-thread-retention function has improved maintainability as well as adjustability.

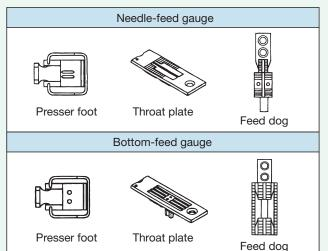


#### **Optional functions** (only for the LH-3528)

#### • Changeover between the needle feed and bottom feed

To sew lighter-weight materials without puckering, the feed method can be changed over to bottom feed through a simple adjustment and gauge replacement. The bottom feed method prevents puckering more effectively and enables sewing at lower thread tensions compared with the needle feed method.





## A semi-dry head is now installed in all of the models of the LH-3500 Series.

All models of the LH-3500 Series are provided with a semi-dry head to eliminate staining with oil from the frame (the needle bar part).

#### Two oiling systems newly adopted

#### (1) Oil circulation system (standard)

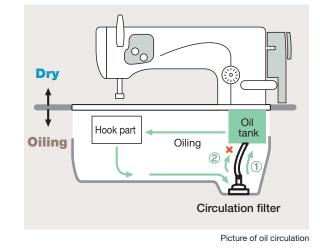
The oil which drops from the area surrounding the hook into the under cover is purified with a circulation filter and then returned to the oil tank. This reduces oil consumption and liberates users from cumbersome oiling work.

#### (2) Clean oil system

The oil which drops from the area surrounding the hook part into the under cover is never circulated. Only clean oil is fed to the hook.

\* Two different oiling systems can be selected.





Oil tank

#### Options

#### Throat plate for tape attaching

The throat plate is designed with a hollow on the side facing the operator.

This hollow helps smooth the feeding of tape.



(for foundation type)

inch	mm	Part No.
1/8	3.2	22628002
3/16	4.8	22628200
7/32	5.6	22628309
1/4	6.4	22628408
9/32	7.1	22628507
5/16	7.9	22628606

#### **Kit A for one-touch type reverse feed :** Part No. 40041976

#### Kit B for one-touch type reverse feed

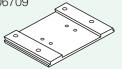
: Part No. 40051460

Automatic back-tucking device can be retrofitted to the machine with no thread trimmer.

\*Kit B for one-touch type reverse feed contains kit A for one-touch type reverse feed, a built-in synchronizer, a resistor pack and a pulley.

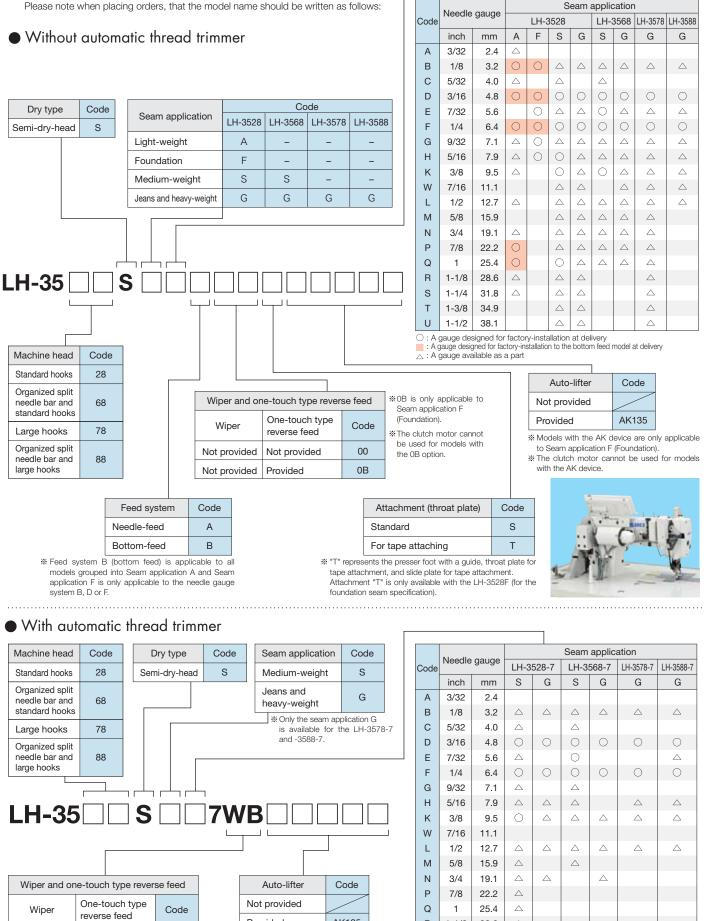
#### Slide plate (front): Part No.23206709

This reduces the height when the tape-attaching holder is fixed on the machine.



#### WHEN YOU PLACE ORDERS

Please note when placing orders, that the model name should be written as follows:



To order, please contact your nearest JUKI distributor.

WB

Provided

Provided

AK135

R

S

Т

U

1-1/8

1 - 1/4

1 - 3/8

1 - 1/2

28.6

31.8

34.9

38.1

 $\bigcirc$  : A gauge designed for factory-installation at delivery  $\bigtriangleup$  : A gauge available as a part

 $\bigtriangleup$ 

Provided

#### **SPECIFICATIONS**

Model name	LH-3500 Series		
Application	A: Light-weight, S: Medium-weight, F: Foundation, G: Jeans and heavy-weight		
Dry type	Semi-dry-head		
Max. sewing speed	3,000rpm		
Distance from needle to machine arm	120mm (H) ×266mm (W) ×87mm (height of jaw part)		
Needle gauge	LH-3528	3/32"~1-1/2" (2.4~38.1mm)	
	LH-3528-7	1/8"~1-1/4" (3.2~31.8mm)	
	LH-3568	1/8"~3/4" (3.2~19.1mm)	
	LH-3568-7	1/8"~3/4" (3.2~19.1mm)	
	LH-3578	3/16"~1-1/2" (4.8~38.1mm)	
	LH-3578-7	3/16"~1/2" (4.8~12.7mm)	
	LH-3588	3/16"~1/2" (4.8~12.7mm)	
	LH-3588-7	3/16"~1/2" (4.8~12.7mm)	
Feed system	Changeover between the needle feed and bottom feed		
Max. stitch length	5mm (F type: 4mm)		
Needle bar stroke	33.4mm		
Thread take-up	Slide type		
Tensioner	Integral type (lockstitch type)		
Thread winder	Belt-driven		
Lift of the presser foot	Standard hooks: 7mm (by hand), 13mm (by knee) / Large hooks: 7mm (by hand), 13mm (by knee)		
Lubrication system	Oil circulation system (standard), Clean oil system		
Tank capacity	220cm <sup>3</sup>		
Lubricating oil	JUKI New Defrix Oil No.1		
Needle	DP×5 #9~#16 (A, F and S type) #16~22 (G type)		
Outside dimensions of package	718mm (H) ×341mm (W) ×744mm (L)		
Machine head weight (including the package)	LH-3528/3568/3578/3588:48kg , LH-3528-7/3568-7/3578-7/3588-7:50kg		

#### MOTOR PULLEY · BELT

#### • Without automatic thread trimmer

Motor pulley	Number of revolutions (rpm)		Belt	
Outside diameter (mm)	50Hz	60Hz	Length (inch)	
75	3,000	-	40	
70	2,790	-	43	
65	2,580	3,000	40	
60	2,370	2,740	- 42	

#### • With automatic thread trimmer

Control box	Belt	
Model	Length (inch)	
SC-500	43	



 RE005
 REG,NOJ.SAE389
 089

 JUKI CORPORATION HEAD OFFICE
 Juki Corporation operates an environmental management system

 Juki Corporation operates an environmental management system
 Interview

 Juki Corporation operates an environmental management system
 Interview

 Maintenance of industrial severing machines, household severing
 Interview

 The development of products and engineering processes that are safe to the environment
 Interview

 Result of the environment
 General processes that and engineering processes that are safe to the environment

 Resource saving feduction of pagers purchased, etc.)
 Resulton and recycling of waste

 Reprovement of logistics efficiency (modal shift and improvement of packaging, packing, etc.)
 Reduction and recycling of waste



8-2-1, KOKURYO-CHO, CHOFU-SHI, TOKYO 182-8655, JAPAN PHONE : (81) 3-3480-2357, 2358 FAX : (81) 3-3430-4909 http://www.juki.com

\* Specifications and appearance are subject to change without prior notice for improvement. \* Read the instruction manual before putting the machine into service to ensure safety. \* This catalogue prints with environment-friendly soyink on recycle paper.

JANUARY, 2008 Printed in Japan(C)